

PECAN SQUARE RESIDENTIAL DESIGN GUIDELINES

EXTERIOR PAINT COLORS


COLORS & TONES

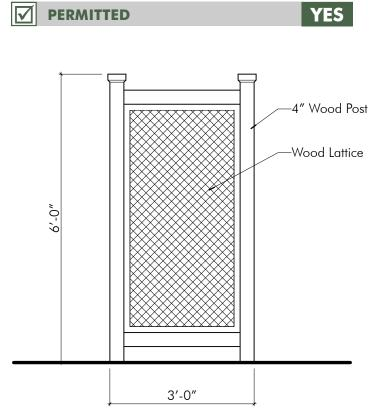
The color palettes shown are an illustrative range of color schemes typically approved by the Developer; other color schemes may be submitted.

- \square Paint, stucco, and brick colors must be submitted and approved by the Developer.
- ☐ All home colors shall be appropriate to the home style.
- ☐ Bright and primary colors are typically not approved by the Developer and shall be avoided.
- ☐ When appropriate to the design, the brick may be painted.
- ☐ MEP stacks, vents, and other wall/roof penetrations shall have a matte baked-on finish, and the color shall match the abutting wall/roof material.
- ☐ Accent colors usage shall be limited to doors, windows, shutters, projecting bays, and awnings appropriate to the home style.
- ☐ When light-tone neutral colors are used for the primary home color, accent colors shall be limited to medium-tone or dark-tone neutral colors.
- ☐ When medium-tone neutral colors are used for the primary home color, accent colors shall be limited to light-tone neutral colors.
- ☐ When dark-tone neutral colors are used for the primary home color, accent colors shall be limited to light-tone neutral colors.



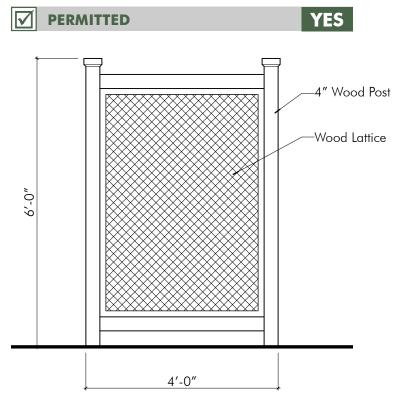
PRIVACY SCREENINGS





TRELLIS











PERGOLAS





GAZEBOS

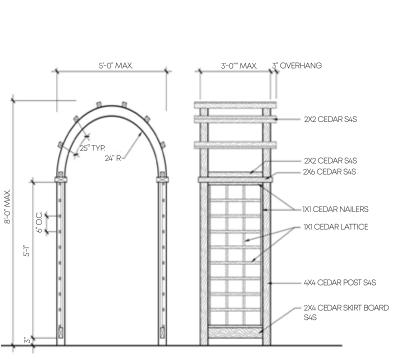




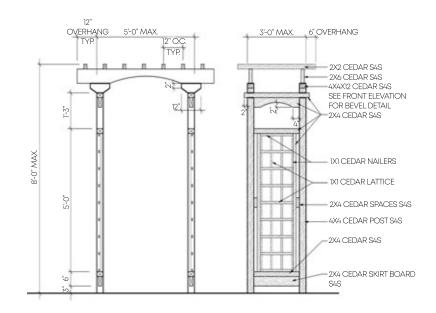
ARBORS

YES






PERMITTED



REFUSE & A/C SCREENING



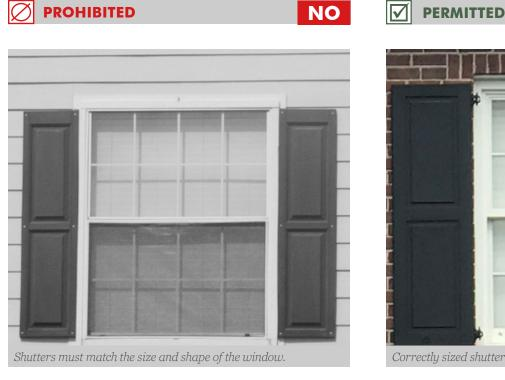


Where home spacing is too tight, a single 4ft tall vertical picket screen may be permitted. The screen should be stained to match the fence.

SCREEN DOORS

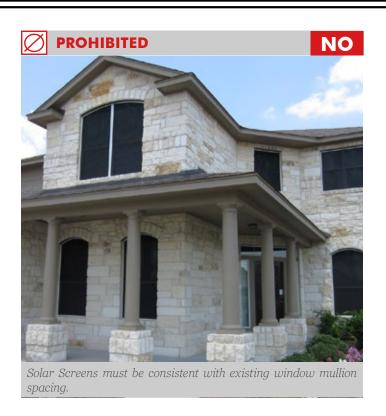



SHUTTERS





SOLAR SCREENS





SOLAR PANELS













Solar Panels are permitted on the home's rear roof line.

EAVE LIGHTING





Colored up lighitng, coach lighting, and eave/down lighting is prohibited. Colored lighting is only permitted for Christmas lighting and may be installed 30 days prior to the holiday.



Eave lighting is appropriately spaced with the correct level of brightness, and is in the appropriate range of color temperature.


COACH LIGHTING





ADDRESS/ NAME PLAQUES







Address plaques are permitted. If there is an existing cast stone address, the plaque must fully cover over the existing address and the design of the numbers and plaque must match the style of the home.



Name plaques are permitted and should be located on the inside of stoop entrances by the front door.


SIDEWALKS





allowed as a concrete sidewalk replacement.

LANDSCAPING BORDERS









Rolled plastic edging prohibited.

Brick Faux borders prohibited.



prohibited.















prohibited.



Stone borders match the stone on the home.



border match the home.


















the home.

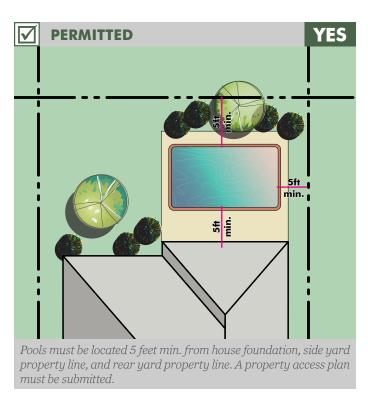
ABOVE GROUND POOLS





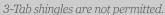
IN-GROUND POOLS






SHINGLES









Architectural shingles are permitted; shingle color must be approved.



FLAG POLES









